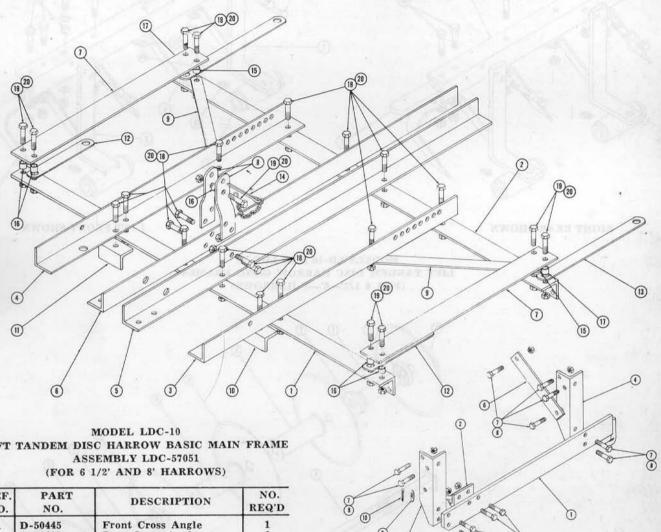
LOVE CONTOUR TANDEM DISC HARROW

PARTS LIST FOR MODELS LDC-10



LIFT TANDEM DISC HARROW BASIC MAIN FRAME

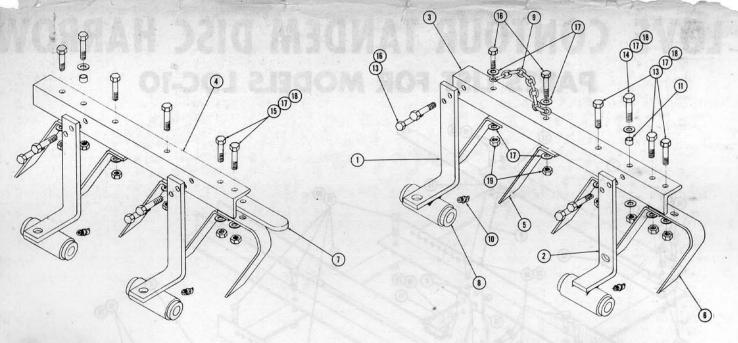
REF. NO.	PART NO.	DESCRIPTION	NO. REQ'D	
1	D-50445	Front Cross Angle	1	
	D-50425	Rear Cross Angle	1	
2 3 4 5 6 7 8 9	LDC-57100-L	Left Lift Angle	1	
4	LDC-57100-R	Right Lift Angle	1	
5	LDC-57120	Left Center Angle	1	
6	LDC-57125	Right Center Angle	1	
7	D-50075	Top Side Plate	2	
8	D-50025	Adjusting Bracket	2	
9	D-50310	Frame Brace	2 2 2	
10	LDC-57135-L	Left Pivot Stop	1	
11	LDC-57135-R	Right Pivot Stop	1	
12	D-51375	Front Stabilizer	2 2	
13	D-51400	Rear Stabilizer	2	
14	D-2750	Chain and Cotterkey	1	
15	D-2366	Spacer 7/16" x 7/16"	2 5 2	
16	D-2376	Spacer 7/16" x 9/16"	5	
17	D-2346	Spacer 7/16" x 3/4"		
18	705-C	Capscrew 7/16" x 1 1/4"	16	
19	707-C	Capscrew 7/16" x 1 3/4"	9	
20	716-LN	Locknut 7/16"	25	

MODELS LD-10 AND LDC/*0 LIFT TANDEM DISC HARROW FI ME ENDS ASSEMBLY D-50051 - LEFT (SHOWN) ASSEMBLY D-50052 - RIGHT (FOR 6 1/2' and 8' HARROWS)

REF. NO.	PART NO.	DESCRIPTION	NO. REQ'D		
1	D-50450	Side Plate	2		
2 3 4 5 6 7 8 9	D-51350-L	Left Front Pivot	1		
3	D-51350-R	Right Front Pivot	1		
4	D-50100	Left Frame Upright	2		
5	D-50110	Right Frame Upright	2 2 2		
6	D-50300	Upright Brace	2.		
7	705-C	Capscrew 7/16" x 1 1/4"	24		
8	716-LN	Locknut 7/16"	24		
9	580-W	Washer 5/8"	2		
10	D-3165	Cotterkey 3/16" x 1 1/2"	24 2 2		

LOVE LIFT TOOLS

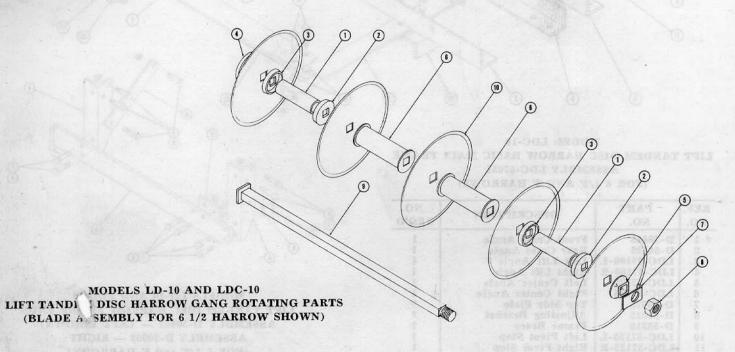
EAU CLAIRE, MICHIGAN



RIGHT REAR SHOWN

LEFT FRONT SHOWN

MODELS LD-10 AND LDC-10 LIFT TANDEM DISC HARROW GANG FRAMES (FOR 6 1/2'—8'—9' HARROWS)



REF. NO.	PART NO.	DESCRIPTION	REQ'D 6 1/2'		HAR. 9'	REF. NO.	PART NO.	DESCRIPTION	REQ'D 6 1/2'		HAR. 9'
1	D-4060	Bearing	8	8	8	9	D-4466	Axle 1 1/8"	4		7
2	D-4020	Thrust Washer	8	8	8		D-4468	Axle 1 1/8"		4	
3	D-4025	Bearing Washer	8	8	8		D-4469	Axle 1 1/8"	0.		4
4	D-4398	*Bumper Washer	2	2	2	10	D-4612D	Disc Blade 16" Reg.	20	24	28
	D-51320	**Outer End Washer	2	2	2		D-4612DC	Disc Blade 16" Cut-out			
5	D-4798	Nut End Washer	4	4	4		D-4811D	Disc Blade 18" Regular	3 1		
6	D-4352	Spacer Spool	8	12	16		D-4811DC	Disc Blade 18" Cut-out			
7	D-4797	Nut Lock	4	4	4		D-4209D	Disc Blade 20" Regular			
8	1005-NC	Axle Nut	4	4	4		D-4209DC	Disc Blade 20" Cut-out			
9	D-4465	Axle 1 1/8"					D-4229D	Disc Biade 22" Regular			

^{*}Bumper washers are standard on front right and left gangs.

^{**}Outer end washers are standard on rear right and left gangs.

REF. NO.	PART NO.	DESCRIPTION		PER HAR. 61/2' 8' 9'		REF. NO.	PART NO.	DESCRIPTION	PER HAR. 6 1/2' 8' 9'		
1	D-51052	Gang Upright	6	6	10	- 6	D-51475	Scraper	4	4	4
2	D-51053	Gang Upright	2	2	2	7	D-51330	Depth Plate	2	2	4*
3	D-51125	Left Front Gang Top Angle	1			8	D-3577	Wood Bushing	8	8	12
	D-51175	Right Front Gang Top Angle	1			9	D-3650	Lift Chain	2	2	2
	D-51525	Left Front Gang Top Angle		1		10	D-3575	Grease Fitting	8	8	12
	D-51575	Right Front Gang Top Angle		1		11	D-2366	Spacer 7/16" x 7/16"	4	4	4
. 0	D-51725	Left Front Gang Top Angle			1	12*	D-2376	Spacer 7/16" x 9/16"			4*
	D-51775	Right Front Gang Top Angle			1	13	705-C	Capscrew 7/16" x 1 1/4"	28	32	36
4	D-51075	Left Rear Gang Top Angle	1			14	706-C	Capscrew 7/16" x 1 1/2"	8	8	4
	D-51100	Right Rear Gang Top Angle	1			15*	710-C	Capscrew 7/16" x 2 1/2"			4*
Left.	D-51625	Left Rear Gang Top Angle		1		16	507-C	Capscrew 5/16" x 1 3/4"	4	4	4
	D-51675	Right Rear Gang Top Angle		1		17	716-W	Flat Washer 7/16"	28	32	36
	D-51825	Left Rear Gang Top Angle			1	18	716-LN	Locknut 7/16"	36	40	44
5	D-51875 D-51500	Right Rear Gang Top Angle Scraper	16	20	1 24	19	516-LN	Locknut 5/16"	4	4	4

When complete Gang Frame and Rotating Parts are needed use the following assembly numbers:

50
51
52
53

*NOTE: Added Depth Plates are used on rear gangs of 5' & 9' Harrows. (Not Shown)

